


TECHNICAL NOTE LEO 2.0 temp measurement in MIRI TL incubators



ß

0



PRECAUTIONS:


- Please be cautious with your cultured embryos, considering that during the measurement procedure the composition of the gas in the chamber may be affected.
- Read the manuals for the incubator and LEO 2.0 for usage and safety details.

In after working on the incubator.	1	Evaluate the need for chamber cleaning and disinfection after working on the incubator.	
------------------------------------	---	---	--

- As good practice, it is recommended to have LEO 2.0 charged before use, and not to charge it during use.
- Always read the manual of the devices.
 - If LEO 2.0 shows a message that it's warming up, it is advised to complete the warm up period before using.

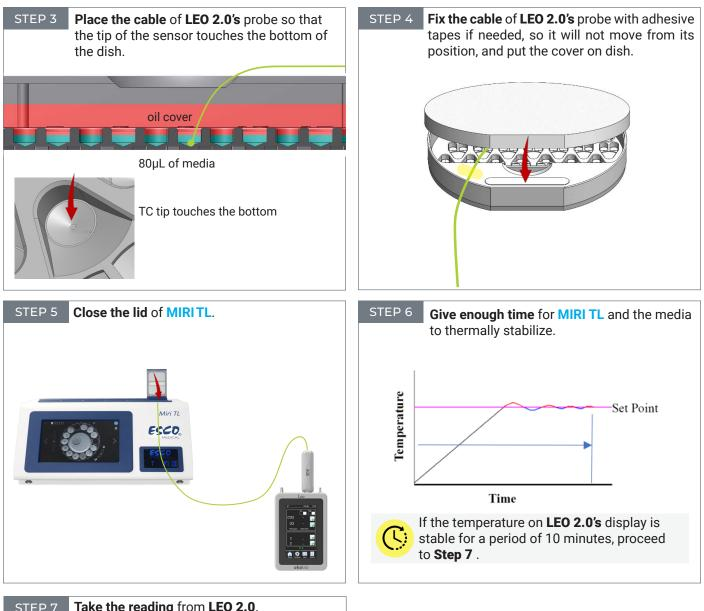



P 2 Place **LEO 2.0's temperature probe** (T1-MODULE) **inside a Culture Coin® dish** prepared with media, in the chamber to be measured. The Heat optimization plate must also be used during the measurement.





TECHNICAL NOTE LEO 2.0 temp measurement in MIRI TL incubators





SUPPORT@OKO-LAB.COM